

**GORTITE**<sup>®</sup> CUSTOM PROTECTIVE COVERS

# **Gortite® Stock Rod Boots**

Provide maximum protection against cylinder rod scoring from chips, abrasive particles and other impinging objects.

Manufactured of rugged neoprene coated nylong fabric, Gortite Rod Boots give millions of trouble free operations in temperature ranges of -40° F to 220° F.

Rod boots are available in 12 stock sizes without tooling charges or minimum order quantities. All shipments are made within three working days.

#### **BENEFITS:**

- Reduce frequency of shaft seal replacements
- Prevent rod scoring
- Eliminate nicking of shafts and ball screws
- Protect against impinging chips
- Guard against grit abrasion
- Shield from corrosive splatter



Mounting accessories - C205 flange-type back up plates or C208 collar clamps - can be added to your order upon request

#### **AVAILABLE SIZES:**

| ROD BOOT STYLE  | SRA-15           | SRB-15               | SRC-15               | SRD-15               | SRE-15               | SRF-15               | SRG-25           | SRH-25               | SRJ-25               | SRK-25               | SRM-25               | SR0-25            |
|---|------------------|----------------------|----------------------|----------------------|----------------------|----------------------|------------------|----------------------|----------------------|----------------------|----------------------|-------------------|
| Inside Diameter   | 3/4″             | 1-1/8″               | 1-1/2″               | 1-7/8″               | 2-3/8″               | 2-7/8″               | 3-3/8″           | 3-7/8″               | 4-1/2″               | 5″                   | 5-3/8″               | 7-1/4″            |
| Outside Diameter  | 3″               | 3-3/8″               | 3-3/4″               | 4-1/8″               | 4-5/8″               | 5-1/8″               | 7″               | 7-1/2″               | 8-1/4″               | 8-3/8″               | 9-1/2″               | 11″               |
| Retracted Length (every 12" extented)                                     | 3/4″             | 3/4″                 | 3/4″                 | 3/4″                 | 3/4″                 | 3/4″                 | 1/2″             | 1/2″                 | 1/2″                 | 1/2″                 | 1/2″                 | 1/2″              |
| Collars - Available I.D.<br>Sizes (must be ordered<br>in 1/8" increments) | 1/2"<br>to<br>3" | 1/2"<br>to<br>3-3/8" | 1/2″<br>to<br>3-3/4″ | 1/2″<br>to<br>4-1/8″ | 1/2″<br>to<br>4-5/8″ | 1/2″<br>to<br>5-1/8″ | 1/2″<br>to<br>7″ | 1/2″<br>to<br>7-1/2″ | 1/2″<br>to<br>8-1/4″ | 1/2″<br>to<br>8-3/8″ | 1/2"<br>to<br>9-1/2" | 1/2″<br>to<br>11″ |

## **Quick Turn Bellows**

Take advantage of A&A's expedited ordering service. Qualified bellows ship within one business day if ordered before 2:00pm CST, after all documentation is in place. To order, go to: www.gortite.com/quick-turn

> Gortite Division | www.gortite.com A&A Manufacturing Co., Inc. Phone: (262) 786-1500 or (800) 298-2066 Email: sales@aaman.com

# **QUOTE REQUEST GORTITE® STOCK ROD BOOTS**



| Date         |
|--------------|
| Quantity     |
| Company Name |
| Contact      |
|              |

# **1. ROD BOOT STYLE**

| 🖵 SRA-15 | GRB-15   | □ SRC-15 | 🖵 SRD-15 |
|----------|----------|----------|----------|
| 🖵 SRG-25 | 🖵 SRH-25 | 🖵 SRJ-25 | 🖵 SRK-25 |

| Address   |                   |
|-----------|-------------------|
| City      | _ State/Province  |
| Country   | _ Zip/Postal Code |
| Telephone | Fax               |
| Email     |                   |

| □ SRG-25 □  | SRH-25           | 🗖 SRJ-2              | 25 🗖                 | SRK-25               | 🖵 SRN                | 1-25                 | SRO-25           |                      |                      |                      |                      |                   |
|---|------------------|----------------------|----------------------|----------------------|----------------------|----------------------|------------------|----------------------|----------------------|----------------------|----------------------|-------------------|
| ROD BOOT STYLE  | SRA-15           | SRB-15               | SRC-15               | SRD-15               | SRE-15               | SRF-15               | SRG-25           | SRH-25               | SRJ-25               | SRK-25               | SRM-25               | SR0-25            |
| Inside Diameter   | 3/4″             | 1-1/8″               | 1-1/2″               | 1-7/8″               | 2-3/8″               | 2-7/8″               | 3-3/8″           | 3-7/8″               | 4-1/2″               | 5″                   | 5-3/8″               | 7-1/4″            |
| Outside Diameter  | 3″               | 3-3/8″               | 3-3/4″               | 4-1/8″               | 4-5/8″               | 5-1/8″               | 7″               | 7-1/2″               | 8-1/4″               | 8-3/8″               | 9-1/2″               | 11″               |
| Retracted Length<br>(every 12" extented)                                  | 3/4″             | 3/4″                 | 3/4″                 | 3/4″                 | 3/4″                 | 3/4″                 | 1/2″             | 1/2″                 | 1/2″                 | 1/2″                 | 1/2″                 | 1/2″              |
| Collars - Available I.D.<br>Sizes (must be ordered<br>in 1/8" increments) | 1/2″<br>to<br>3″ | 1/2"<br>to<br>3-3/8" | 1/2″<br>to<br>3-3/4″ | 1/2″<br>to<br>4-1/8″ | 1/2"<br>to<br>4-5/8" | 1/2″<br>to<br>5-1/8″ | 1/2″<br>to<br>7″ | 1/2″<br>to<br>7-1/2″ | 1/2″<br>to<br>8-1/4″ | 1/2″<br>to<br>8-3/8″ | 1/2″<br>to<br>9-1/2″ | 1/2″<br>to<br>11″ |

SRF-15

**G** SRE-15

# 2. ROD BOOT DIMENSIONS

Please specify in inches

Outer diameter of part to be covered: \_\_\_\_\_

Extended Length: \_\_\_\_\_ (without ends, in 12" increments) Travel distance:

# **3. END DIMENSIONS**

Choose end type - standard flange or collar

## **One End:**

Standard Flange

outer diameter: inner diameter:

#### Collar

outer diameter: \_\_\_\_\_\_ width: \_\_\_

## Other End:

## Standard Flange

outer diameter: inner diameter: Collar

outer diameter: \_\_\_\_\_\_ width: \_

# **4. MOUNTING ACCESSORIES**

Please check options desired

C208 Clamp (0.5" minimum inner diameter)

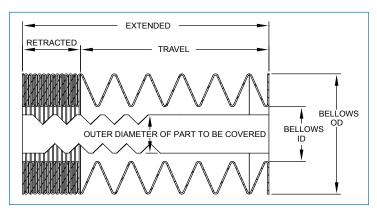
(C208 clamps are stocked in any size required, clamp band is 0.5" wide)

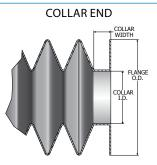
C205 Flange-type back-up plate

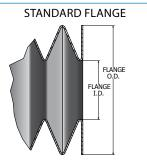
(If flange-type back-up plates are required, please send sketch)

C205 Flange-type back-up plate with mounting holes

(Please send sketch indicating bolt hole pattern)







# ⇒ PLEASE SEND THE COMPLETED FORM TO:

Fax: 262-786-3280 or Email: sales@aaman.com Gortite Division | www.gortite.com A&A Manufacturing Co., Inc, Phone: (262) 786-1500 or (800) 298-2066